

## Canola Market Overview December 7, 2019 Pakistan Oilseed Summit Lahore, PK



**KEEP IT COMING** 



#### Who is the Canola Council of Canada?

Growers

Life Science





## **Our Core Funders**







































#### We are Involved in:




• Market access and competitiveness



• Sustainable supply



 Brand health and development





#### **Canola Growing Regions of Canada**

Halifat

Heavy production Light production

North Bay

Toront

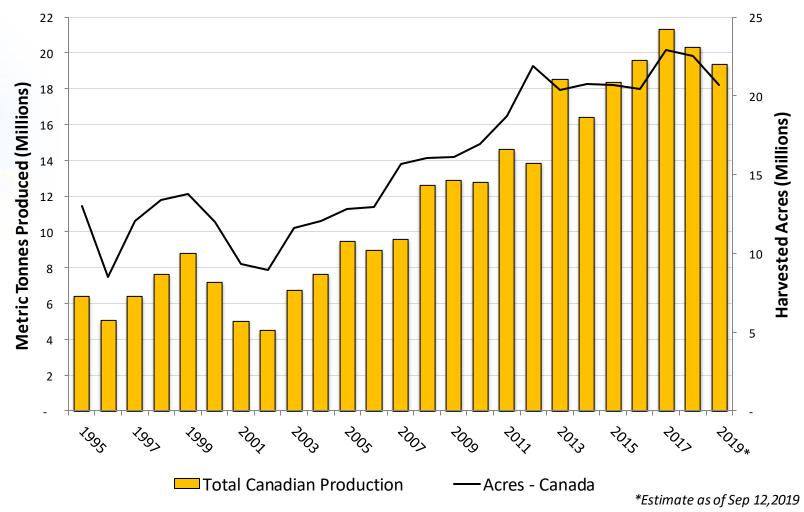
Ottawa

Montreal



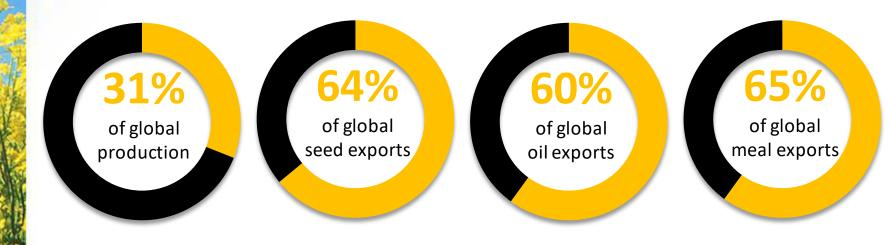
## **Harvested Acres & Production**

Source: Statistics Canada, Table 32-10-0359-01





#### **A World Leader, Canada Contributes:**





Canadian Grain Commission

Commission canadienne des grains



## 2019 - Quality of Western Canadian Canola Preliminary report

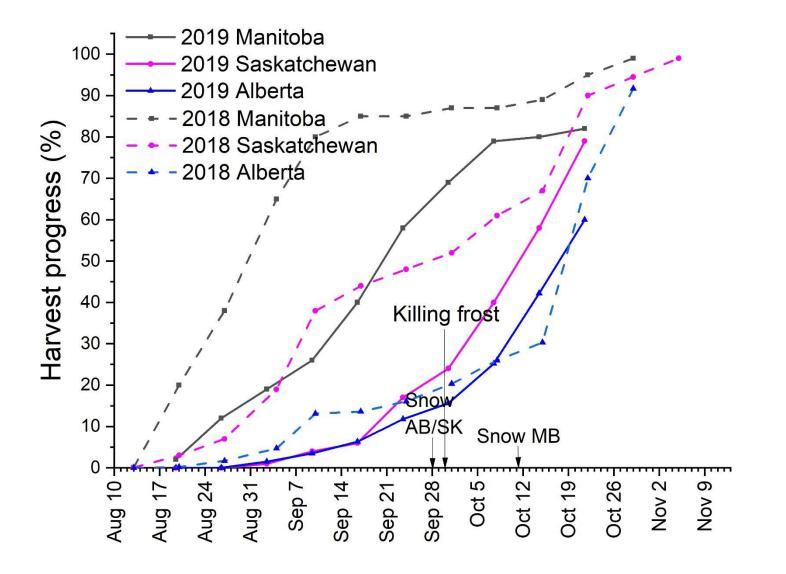
Véronique J. Barthet Grain Research Laboratory, Canadian Grain Commission, Canada

> Quality meeting – October 30<sup>th</sup>, 2019 Data up to October 28<sup>th</sup>, 2019

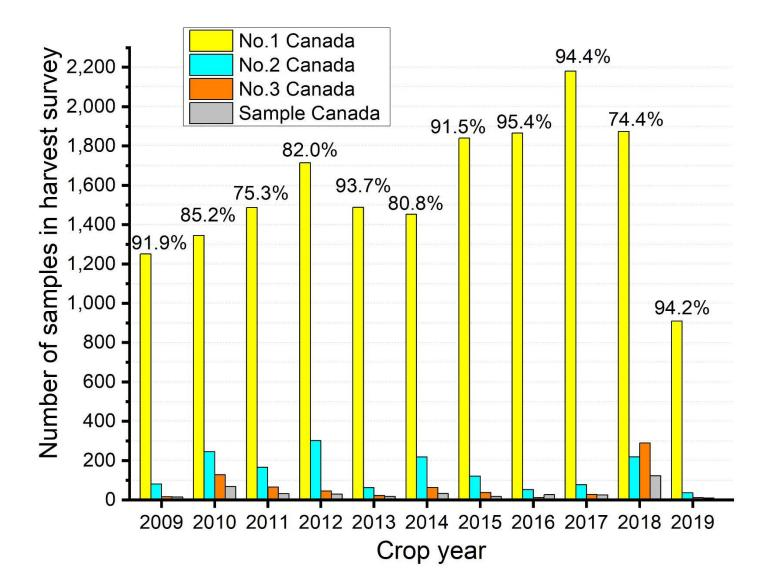


## 2018 & 2019 Canola Harvest Progress

October 22<sup>nd</sup>, 2019



# Grade distribution - October 23<sup>rd</sup>, 2019



# Oil content Canola No.1 Canada (%, 8.5% moisture)

2019		2018		
Average	Range	Average	Range	
44.9	37.0 - 51.0	44.2	37.9 – 50.1	
44.4	5 year average			
44.4	10 year average			

# Protein content Canola No. 1 Canada (%, 8.5% m.b.)

2019		2018		
Average	Range	Average	Range	
20.2	14.5 – 27.8	20.9	15.1 – 28.9	
20.4	5 year average			
20.3	10 year average			

## Glucosinolate content - Canola No. 1 Canada (µmol/g seed, 8.5% M.B.)

2019		Average		
Average	Range	2018	2017	
9	4 – 17	10	12	
12	5 year average			
13	10 year average			



## **Canadian Supply and Demand**

	18/19	19/20	2025
Area harvested (million			
ac)	22.536	20.557	22.000
Yield (bu/ac)	39.8	40.0	52
Production	20,343	18,648	26,000
Crush	9,295	9,250	14,000
Exports	9,141	9,200	12,000
Ending stocks	4,094	4,030	
Stock/Use	22.21	21.57	





# Thank you!

Brian Innes innesb@canolacouncil.org